Genetic diversity, structure and gene flow of migratory barren-ground caribou (Rangifer tarandus groenlandicus) in Canada

Keri McFarlane¹, Anne Gunn², Mitch Campbell³, Mathieu Dumond⁴, Jan Adamczewski⁵ & Gregory A. Wilson⁶

- ¹ The King's University, 9125 50 Street NW, Edmonton, Alberta, Canada T6B 2H3 (Corresponding author: keri.mcfarlane@kingsu.ca).
- ² 368 Roland Road, Salt Spring Island, BC, Canada, V8K 1V1.
- ³ Department of Environment, Government of Nunavut, P.O. Box 120, Arviat, NU, Canada X0C 0E0.
- ⁴ Department of Environment, Government of Nunavut, P.O. Box 377, Kugluktuk, NU, Canada X0B 0E0.
- ⁵ Department of Environment and Natural Resources, Government of Northwest Territories, Yellowknife, NT, Canada X1A 2L9.
- ⁶ Environment Canada, 9250 49 Street NW, Edmonton, Alberta, Canada T6B I5K.

Abstract: Migratory barren-ground caribou (Rangifer tarandus groenlandicus) provide an opportunity to examine the genetic population structure of a migratory large mammal whose movements and distribution, in some instances, have not been heavily influenced by human activities that result in habitat loss or fragmentation. These caribou have likely reached large effective population sizes since their rapid radiation during the early Holocene despite cyclic changes in abundance. Migratory barren-ground caribou are managed as discrete subpopulations. We investigated genetic variation among those subpopulations to determine the patterns of genetic diversity within and among them, and the implications for long-term persistence of caribou. We identified three distinct genetic clusters across the Canadian arctic tundra: the first cluster consisted of all fully-continental migratory barren-ground subpopulations; the second cluster was the Dolphin and Union caribou; and the third cluster was caribou from Southampton Island. The Southampton Island caribou are especially genetically distinct from the other barren-ground type caribou. Gene flow among subpopulations varied across the range. Occasional gene flow across the sea-ice is likely the reason for high levels of genetic variation in the Dolphin and Union subpopulation, which experienced very low numbers in the past. These results suggest that for most migratory caribou subpopulations, connectivity among subpopulations plays an important role in maintaining natural genetic diversity. Our analyses provide insight into the levels of microsatellite genetic diversity and patterns of gene flow that may be common to large subpopulations that historically had a continuous distribution across a large continental range. These data can also be used as a benchmark to compare the effects of habitat fragmentation and bottlenecks on other large caribou populations.

Key words: barren-ground caribou; Canadian arctic; conservation; dispersal; gene flow; genetic variation; large effective population; microsatellite DNA; population structure; Rangifer.

> Rangifer, 36, (1), 2016: 1-24 DOI 10.7557/2.36.1.3577



Introduction

Migratory barren-ground caribou (Rangifer tarandus groenlandicus) provide the opportunity to examine the genetic population structure of a large mammal that, in many instances, still has much of its annual range relatively intact and is not yet known to have been heavily influenced by human activities that result in habitat loss or fragmentation - although this is changing rapidly. In North America, migratory barren-ground caribou have likely reached large effective population sizes since their rapid radiation during the early Holocene (Yannic et al., 2014b). Effective population size estimates range from 1000s to several 100 000s, with regular natural fluctuations in size over a 40- to 70-year period (Gunn, 2003; Hurst, 2004). One reason for the large population sizes of these caribou is that they occur primarily north of 60°N latitude, where agriculture and resource development have lagged behind other regions. Consequently, these caribou have not yet experienced significant habitat changes interrupting their seasonal migrations and their calving and post-calving range. Interruptions or deflections during migrations are a threat to most of the world's long-distance migratory terrestrial mammals (Berger, 2004). Describing dispersal and gene flow among these caribou will be useful for predicting future changes, such as those due to landscape alterations and warmer climates.

In Canada, barren-ground caribou of Yukon, Northwest Territories and Nunavut occur on the continental subarctic tundra, and include Baffin Island and the islands of Hudson Bay (e.g., Southampton, Coats, Mansel, and Prince Charles Islands). Mainland migratory barren-ground caribou typically migrate long distances annually to calve and summer on the tundra and winter within the boreal forest or on the tundra, while the tundra wintering subpopulations remain entirely on the mainland tundra or on islands (Nagy *et al.*, 2011). Due to its distinct phylogeny and migratory and gregarious behaviour, barren-ground caribou are assigned to a single Designatable Unit DU3 based on criteria outlined by the Committee on the Status of Endangered Wildlife in Canada (COSEWIC, 2011). The caribou that calve and summer on Victoria Island but winter on the continental coastal tundra – the Dolphin and Union herd – are assigned to a separate Designatable Unit DU2 (COSEWIC, 2011).

In close proximity of the continental migratory caribou are two island subpopulations, Victoria Island (Dolphin and Union caribou) and Southampton Island, both of which have experienced historic low numbers and size fluctuations (Nishi & Gunn, 2004; Campbell, 2006; Campbell & Boulanger, 2015). In 1968, 48 caribou were introduced to Southampton Island from nearby Coats Island (Parker, 1975) and by 1997 the population had rapidly increased to an estimated 30 000 caribou (Heard & Ouellet, 1994; Campbell, 2006; Campbell & Boulanger, 2015). The caribou on Southampton Island have declined since 1997, which correlated with an increased prevalence in the pathogen Brucellosis suis and a corresponding reduction in pregnancy rates (Ouellet et al., 1996; Campbell & Boulanger, 2015) - and declined to an estimated 7286 caribou by 2013 (Campbell & Boulanger, 2015). There is no direct evidence of movement of caribou onto or off of Southampton Island up until 2013.

Dolphin and Union caribou on Victoria Island formerly were a large subpopulation and recognized as distinct morphologically, being more similar to Peary caribou (*R. t. pearyi*) than barren-ground caribou (Manning 1960). Abundance may have been as many as 100 000 caribou in the late 1800s (Manning, 1960), and was reduced to a possible few 100 in the early 1900s, before recovering to and remaining relatively stable between 1997 and 2007 at about 27 000 (Dumond & Lee, 2013). The 2015 survey and local knowledge indicate that

the Dolphin and Union caribou has declined since 1997 and 2007 (L.-M. Leclerc, unpublished data; M. Tomaselli, unpublished data). These caribou typically migrate annually in the fall across the Dolphin and Union Strait to the coastal mainland, but later timing of sea-ice freeze-up has occasionally delayed such movements (Poole et al., 2010). Despite its apparent stability between 1997 and 2007, the Dolphin and Union is an important focus because the subpopulation may be at risk of negative cumulative effects from a combination of environmental variations (e.g., timing and extent of sea-ice freeze-up), increasing human activity (e.g., mining, resource exploration, marine traffic) and increased predators on their summer range (Dumond et al., 2007; Poole et al., 2010; Dumond et al., 2013; Post et al., 2013).

Migratory barren-ground caribou are managed as discrete subpopulations. Cluster analyses of satellite-collared cows indicate that barren-ground caribou occur as geographically distinct subpopulations (Nagy et al., 2011). The assumption is that female caribou maintain these affiliations with other female caribou through fidelity to a calving ground and throughout the calendar year. Although the relationship between calving associations of cows during the rutting and calving seasons has not been analysed for most subpopulations, there is evidence for that association in some subpopulations (Roffler et al., 2012; Gunn et al., 2013). Male breeding strategies likely differ from those of females and may impose a contrasting effect on population structure among migratory tundra caribou (Roffler et al., 2012).

Genetic differentiation and gene flow patterns have yet to be comprehensively explored among Canadian migratory barren-ground caribou. As the subpopulations are geographically separate during the rut and differ demographically from each other, we might expect genetic differentiation to occur. However, radio-collar studies of female caribou have shown a low level of switching between calving grounds over extended periods of time, and more punctuated high levels of switching at other times when examined over the long term (Heard & Stenhouse, 1992; Bergerud *et al.*, 2008; Campbell *et al.*, 2012). Genetic information should allow us to examine long-term trends of distinction in the migratory barren-ground caribou in Canada as compared to the relatively shortterm (~2 to 3 generations) information generated by telemetry.

This study is based on previous work on barren-ground caribou that examined genetic diversity using a set of eight molecular markers, offering less power to detect more subtle genetic structure among subpopulations (Zittlau, 2004). Here, we provide an expanded dataset based on more recently collected samples and a larger suite of 18 microsatellite loci for investigating genetic variation, structure, and gene flow among migratory and island barren-ground caribou subpopulations across western Arctic Canada. Specifically, we test the prediction that genetic structure exists within the entire set of migratory tundra caribou, and we explore the impact of past demographic events and present-day gene flow on genetic diversity patterns among these subpopulations. We explore the implication of these patterns on long-term persistence of caribou. This work provides migratory-scale coverage of genetic structure among barren-ground caribou.

Materials and Methods

Sample collection

Muscle, skin, blood and hair were collected from 256 specimens from 6 subpopulations (Table 1). For the Beverly (BEV) and Ahiak (AH) subpopulation(s), samples were obtained from caribou that calved on the Inland Beverly calving ground (n = 30) and on the Queen Maud Gulf (QMG) calving ground (n = 16). These samples, collected during the early post-calving period, could be from the Beverly

Table 1. Sample characteristics and genetic variation of Canadian migratory barren-ground caribou subpopulations.

Subpopulation	Year collected	# known	# known	# unknown	Total sample	H_E^1	H _o ²	N _{AR} ³	F_{IS}^{4}
		males	females	sex	size (n)				
Bluenose-East (BE)	2008-10	11	25	1	37	0.86	0.84	10.7	0.030
Bathurst (BAT)	2009-10	0	20	0	20	0.87	0.86	11.6	0.015
Qamanirjuaq (QAM)	2005-06	11	39	2	52	0.86	0.84	11.0	0.029
Beverly/Ahiak ⁵ (BEV/AH)	2007-08	0	46	0	46	0.87	0.88	11.3	-0.005
Dolphin & Union (DU)	2007	6	37	0	43	0.83	0.83	8.9	-0.007
Southampton Island (SH)	2004	0	0	58	58	0.67	0.67	4.6	0.007

¹Expected unbiased heterozygosity

²Observed heterozygosity

³Allelic richness, based on a minimum sample size of 20 individuals

⁴Inbreeding coefficient

⁵ Specimens may be from Beverly and/or Ahiak herds

subpopulation, or the Ahiak subpopulation, or a mixture of both (Nagy *et al.*, 2011; Campbell *et al.*, 2012; Adamczewski *et al.*, 2015). Calving grounds for the mainland subpopulations are shown in Figure 1. Sex information was available for 195 specimens: 167 females from Beverly and/or Ahiak ($n_f = 46$), Bathurst ($n_f =$ 20), Bluenose-East ($n_f = 25$), Qamanirjuaq ($n_f =$ 39), and Dolphin and Union ($n_f = 37$); and 28 males from Bluenose-East ($n_m = 11$), Qamanirjuaq ($n_m = 11$), and Dolphin and Union ($n_m = 6$). Sex information was not used for the Southampton Island specimens.

All laboratory analyses were performed by Wildlife Genetics International, Inc. (Nelson, BC). DNA was isolated using silica spin columns (QIAGEN Inc., Mississauga, ON). Each DNA sample was amplified at 18 microsatellite loci in 8 separate PCR reactions, following Serrouya *et al.* (2012). The microsatellite loci were Rt1, Rt5, Rt6, Rt7, Rt9, Rt24, Rt27 (Wilson *et al.*, 1997); BM4513, BM6506, BM1788, BM745, BL42 (Bishop *et al.*, 1994); FCB193 (Steffen *et al.*, 1993); NVHRT16, NVHRT30 (Røed & Midthjell, 1998); CRH (Moore *et al.*, 1992); and OhemD, OhemQ (Jones *et al.* 2000). Genotypes were analysed using a 310 Automated Sequencer (Perkin-Elmer Biosystems) and ABI Genotyper[®] 2.0 software (Applied Biosystems, Inc., Foster City, CA). All genotypes met standard thresholds for confidence based on legibility and strength, according to minimum criteria outlined by Paetkau (2003).

To ensure that the suite of 18 microsatellites was sufficiently informative, we assessed all loci for their mean polymorphic information content, according to Botstein *et al.* (1980). We used Hardy-Weinberg exact tests (Genepop Version 4.0; Rousset, 2008) to assess deviations from Hardy-Weinberg Equilibrium (HWE) due to non-random association of alleles from different loci (i.e., linkage disequilibrium) and heterozygote deficits within subpopulations. These assessments can confirm whether genotype probabilities are determined solely by allele frequencies, rather than being influenced

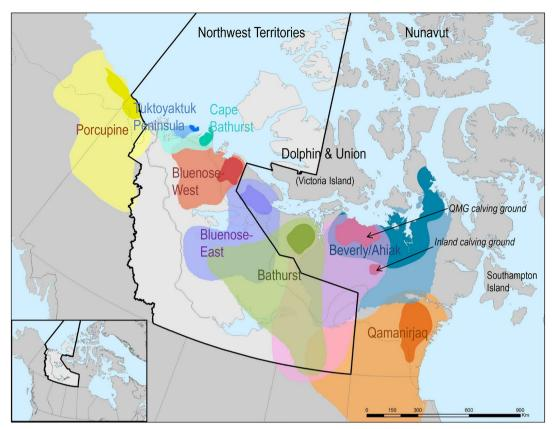


Figure 1. Calving grounds of North American barren-ground caribou subpopulations. Darker shades denote areas used by greater numbers of caribou. There are two major calving grounds within the range of the Beverly and Ahiak subpopulations: the Queen Maud Gulf (QMG) calving ground and the Inland Beverly calving ground. The dark blue shaded area encompasses several calving areas based on 95% utilization distribution for calving caribou across years. The mainland subpopulations from this study include Bluenose-Ease, Bathurst, Beverly/Ahiak (which may include either Beverly or Ahiak caribou, or a mixture of both), and Qamanirjuaq; island subpopulations from this study include Dolphin and Union and Southampton Island. This map was modified from a map of mainland subpopulation calving grounds provided by B. Fournier, Department of Environment and Natural Resources, Government of Northwest Territories.

by other factors such as selection, linkage, or assortative mating. Multiple tests were accounted for using the Bonferroni correction. All data were further analyzed for the presence of null alleles using the online program, MICRO-CHECKER (van Oosterhout *et al.*, 2004).

Genetic variation

To measure genetic diversity in the subpopulations of migratory barren-ground caribou, we calculated heterozygosity (observed and unbiased expected; Nei & Roychoudhury, 1974), allelic richness (N_{AR}) and inbreeding coefficients (F_{IS}) using Fstat Version 2.9.3.2 (Goudet, 2002). Allelic richness provides a measure of allelic diversity that is standardized according to sample size – in this case, n = 20, the smallest sample in our dataset. Inbreeding coefficients test for non-random mating. We used t-tests to determine the potential for significant differences between measures of genetic variation in mainland and island subpopulations.

We tested each subpopulation for evidence of past genetic bottlenecks by using Bottleneck Version 1.2.02 (Cornuet & Luikart, 1996). Bottleneck compares observed heterozygosity to that expected based on allelic diversity using a Wilcoxon signed-ranks test (Piry *et al.*, 1999). The Wilcoxon test can be powerful for datasets based on more than 10 polymorphic loci, even if sample sizes are not large (n < 40) (Cornuet & Luikart, 1996). We employed a two-phase model of mutation, with 95% of mutations attributed to a stepwise mutation model and 5% attributed to an infinite allele model.

Genetic structure

We used Bayesian assignment tests and genetic differentiation measures to determine if genetic structure exists within the entire set of barren-ground caribou.

For the Bayesian assignment tests, we estimated the number of genetic clusters (K) that occur within the dataset, assuming no a priori population designation for individuals (Structure; Pritchard et al., 2000). Each chain was run with a burn-in period of 500 000 iterations, followed by an additional 500 000 iterations of data accumulation. K was estimated by performing three independent runs of K = 1 to 10. We identified the main structure of the data by plotting the change in ln likelihood over the range of K (Evanno et al., 2005) and we estimated the most likely number of genetic clusters by the value of K that produced the largest mean (± standard deviation) estimated ln probability of data (Pritchard et al., 2000). We determined membership to each genetic cluster according to the proportion of individual genotypes assigned to each cluster. To identify finer-scale population structure, a nested analysis of each identified cluster was performed using the same burn-in and run parameters.

Genetic differentiation between pairs of subpopulations was assessed in two ways. First, we calculated standard genetic differentiation measures: F_{ST} (Fstat; Goudet, 2002; Weir & Cockerham, 1984) and Jost's D_{FST} (Jost, 2008; Meirmans & Hedrick, 2011). F_{st} is the standard estimator of genetic differentiation used in most population genetic studies. However, for populations with high intra-population genetic variation levels, Jost's D_{FST} is more suitable for estimating genetic differentiation (Jost, 2008; Heller & Siegismund, 2009; Meirmans & Hedrick, 2011). Both of these measures should be used with caution when assessing genetic differentiation because values approach zero when gene diversity is high (Jost, 2008). Pairwise genetic differentiation between subpopulations were permutated 1000 times to assess significance. To account for multiple tests, error rates were adjusted using a sequential Bonferroni test (Rice, 1989).

Next, we calculated genetic distances: Nei's genetic distance (D_s; Nei, 1972) and average-square distance (ASD; Goldstein et al., 1995). Both of these distance measures avoid the biases of F_{ST} and D_{FST} that can lead highly distinct subpopulations to appear to be less distinct than they should (Jost, 2008). Nei's genetic distance is one of the most commonly used measures of genetic distance based on microsatellite markers, and has been shown to increase linearly with time (Nei, 1972; Paetkau et al., 1997), permitting its use in estimating divergence patterns. Sun et al. (2009) showed that ASD can also be applied to microsatellites to estimate divergence times between populations within the last 2 000 000 years. The use of ASD as a molecular clock requires that values be calibrated for sequence divergence and corrected for inflated estimates (Sun et al., 2009). To achieve this for caribou, we applied sequence divergence estimates from Cronin et al. (2005) and Eger et al. (2009).

Gene flow

We estimated both historical and contemporary gene flow patterns among the entire set of barren-ground caribou, as well as among only males and only females.

First, we estimated historical gene flow (several hundred years before present) between mainland and island subpopulations using a coalescent-based model (Migrate-N Version 3.6; Beerli & Felsenstein, 2001; Beerli, 2006). Due to their high degree of genetic diversity and low levels of genetic differentiation, we combined the mainland subpopulations of BE, BAT, QAM and BEV/AH into a single grouping so that estimates would reach convergence. For the male-only data, mainland subpopulations included BE and QAM. The separate assessments of male and female gene flow across the sea ice were performed between mainland and DU subpopulations only, because no sex information was available for SH.

Migrate-N aims to reflect biological reality of historical gene flow by allowing for asymmetric dispersal, unequal population sizes, and deviations from Hardy-Weinberg expectations. In our analyses, each chain was run with a burn-in period of 50 000 iterations, followed by 100 000 recorded steps with a sampling increment of 100. Results were averaged across four replicates. We used a Brownian motion mutation model with constant rates across all loci. To eliminate effects from differences in population size, individuals were randomized within populations. We set uniform prior distributions to estimate mutation-scaled parameters θ (range = 0-1000, mean = 100) and M (range = 0-100, mean = 10), with starting values based on F_{ST} calculations. We calculated effective number of immigrants according to $N_m = (\theta M)/4$. To confirm convergence, we performed nine independent runs, each with increased run lengths and starting with a different random seed number. Results are reported from the final (ninth) run.

Next, we estimated contemporary gene flow rates using a multilocus assignment approach that estimates gene flow within the last three generations (BAYESASS 3.0.3; Wilson & Rannala, 2003). To provide a comparison with historical rates, we estimated contemporary gene flow between mainland and island subpopulations by combining all mainland caribou into a single grouping, as described above. The separate assessments of male and female gene flow across the sea ice were performed between mainland and DU only, because no sex information was available for SH. We also estimated contemporary gene flow among males and females from individual mainland subpopulations.

BAYESASS also aims to reflect biological reality by allowing for asymmetric gene flow, unequal population sizes and deviations from Hardy-Weinberg expectations. In our analyses, each chain was run with a burn-in period of 1 000 000 iterations, followed by an additional 10 000 000 iterations of data accumulation and a sampling frequency of 100. Mixing parameters were set at 0.50 for allele frequencies, migration rates and inbreeding coefficients for the female-only and all-caribou datasets. Male-only data sets had mixing parameters set to 0.50 (allele frequencies) and 0.70 (migration rates and inbreeding coefficients). To confirm convergence of data, we plotted the trace file using TRACER v1.6 (Rambaut et al., 2014), to ensure that the log probabilities showed regular oscillations around a plateau, and we also conducted three separate runs, each initialized with a different seed number, to ensure that posterior mean parameter estimates showed concordance.

Results

We obtained 18-locus genotypes for 256 barren-ground caribou from six sample sets (Table 1). Polymorphic information content of the expanded suite of loci was similar to the original set of eight loci, ranging from 0.70 to 0.86. Heterozygote deficiency was not significant in any of the 108 locus-population comparisons (Bonferroni-corrected p > 0.0005). Similarly, no null alleles were identified using MICROCHECKER. Among the locus-locus comparisons, 3 of the 153 comparisons showed significant linkage disequilibrium (RT7/RT6, Fcb193/BL42, BM6506/OhemD). All loci were retained for subsequent analyses.

Genetic variation

Among the barren-ground caribou, three distinct levels of genetic variation were observed: SH ($H_E=67\%$, $N_{AR} = 4.6$), DU ($H_E = 83\%$, $N_{AR} = 8.9$), and the entire group of mainland subpopulations (mean $H_E=87\%$, mean $N_{AR} =$ 11.2) (Table 1). Each island subpopulation exhibited significantly distinct levels of variation from each other and the mainland (p < 0.01), with SH being the least genetically variable. Inbreeding coefficients did not significantly differ from zero (Bonferroni-corrected p > 0.0005). Genetic signatures of past bottlenecks were not detected, as estimated by tests of heterozygosity excess or deficit (Bonferroni-corrected p > 0.0005).

Genetic structure

Among the entire set of barren-ground caribou, we determined that the main genetic structure was best represented by K = 2, based on the largest ΔK and mean LnP(D), but there was also genetic structure at K = 3, based on the highest mean In probability of the data (Figure 2). Individual probabilities of assignment to each of the genetic clusters showed that SH was genetically distinct from the mainland and DU subpopulations (Figure 3A). Additional genetic structure was evident between the mainland and DU subpopulations, at K = 3 (Figure 3B). The first genetic cluster (Cluster 1) consisted of caribou from the mainland subpopulations (BE, BAT, QAM and BEV/AH), the second genetic cluster (Cluster 2) consisted of island caribou from DU, and the third genetic cluster (Cluster 3) consisted of island caribou from SH. At K = 4, no additional meaningful genetic structure was evident (Figure 3C). In all cases, assignment probabilities were highest among

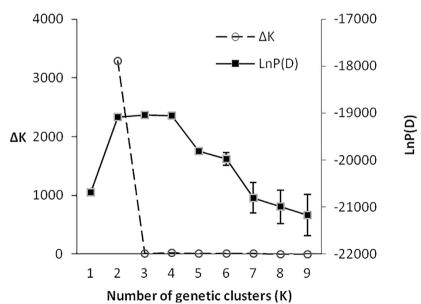


Figure 2. The rate of change in log-likelihood values (ΔK) and the mean (± standard deviation) ln likelihood (LnP(D)) based on the estimated number of genetic clusters (K) among caribou. The largest ΔK value represents the most probable number of genetic clusters, calculated as $\Delta K = m|L''(K)|/s[L(K)]$. Values for K = 1 are invalid (Evanno *et al.*, 2005).

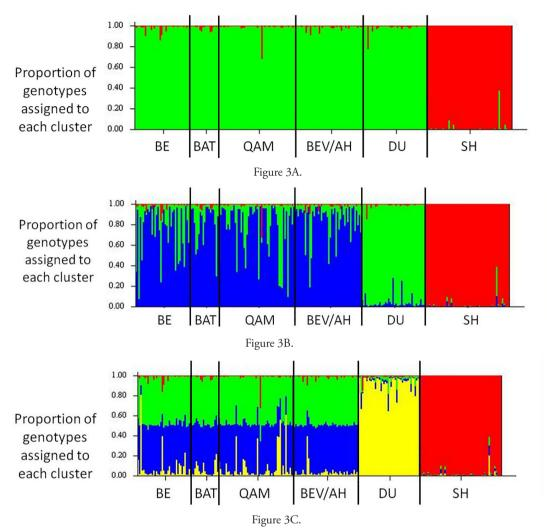


Figure 3. Individual inferred assignment probabilities based on STRUCTURE analysis among the entire set of 256 barren-ground caribou for A) K = 2, B) K = 3, and C) K = 4.

individuals assigning to Cluster 3 (SH). The individuals in Cluster 1 (mainland) showed some evidence of mixed ancestry, with small portions of their membership coming from Cluster 2 (DU) (Figure 3B; Figure 3C). Iterative testing of smaller groups of subpopulations did not show evidence of nested population structure among pairs of adjacent subpopulations.

Genetic differentiation measures also identified three genetically differentiated groups of caribou. Significant pairwise F_{ST} and D_{EST} values were measured from SH and DU subpopulations to all other subpopulations; pairwise F_{ST} and D_{EST} values among any of the other subpopulations were not significant (Table 2). For both genetic differentiation and genetic distance measures, largest values were attributed to SH (Table 2; Table 3). Slightly lower, but still significant, values were measured from the DU subpopulation.

Gene flow

Across the sea-ice, both historic and contemporary gene flow were estimated to occur at

Table 2. Genetic differentiation between pairs of subpopulation locations. F_{ST}^{-1} above diagonal; Jost's D_{EST}^{-2} below diagonal. Values significantly different from zero are in boldface font ($\alpha = 0.05$). For explanation of abreviations of studied caribou herds, please see Table 1.

	BE	BAT	QAM	BEV/AH	DU	SH
BE		-0.001	0.000	0.001	0.017	0.124
BAT	0.010		0.000	-0.002	0.015	0.125
QAM	0.009	0.000		-0.001	0.018	0.129
BEV/AH	0.038	0.007	-0.004		0.019	0.121
DU	0.067	0.048	0.061	0.059		0.142
SH	0.498	0.482	0.527	0.497	0.436	

¹ Goudet (2002)

² Jost (2008); Meirmans & Hedrick (2011)

Table 3. Genetic distances between pairs of subpopulation locations. Average-square distance¹ (ASD) is above the diagonal; Nei's standard genetic distance² (D_s) is below the diagonal. For explanation of abreviations of studied caribou herds, please see Table 1.

· 1						
	BE	BAT	QAM	BEV/AH	DU	SH
BE		131.4	115.7	119.5	116.8	111.0
BAT	0.12		132.9	136.1	134.0	133.1
QAM	0.08	0.11		120.2	112.2	120.9
BEV/AH	0.08	0.10	0.06		120.9	122.5
DU	0.16	0.18	0.16	0.17		123.6
SH	0.56	0.57	0.61	0.55	0.65	

¹ Goldstein et al. (1995)

² Nei (1972)

low levels (Figure 4; Figure 5). All historical estimates overlapped with each other and had 95% credibility intervals that encompassed zero at their lower limits. Male and female rates did not differ. The highest estimates of historic per-generation migrants (N_em) and contemporary proportions of migrants (m) were found to occur between the mainland subpopulations and DU. Only contemporary male gene flow from DU to the mainland significantly

differed from zero, based on 95% confidence intervals. These migrants were predominantly second-generation (i.e., hybrid offspring of migrant individuals), rather than first-generation migrants (i.e., individuals that immigrated from a source population).

Across their continental range, contemporary gene flow rates and patterns differed between males and females (Figure 6A; Figure 6B), as determined by non-overlapping 95% confidence intervals. Female gene flow among the mainland subpopulations occurred in a westward direction, out of QAM. All female migrants were first-generation migrants. Bidirectional male gene flow was detected between BE and QAM. Male migrants were a mixture of first- and second-generation migrants.

Discussion

We identified three distinct genetic clusters of caribou across the barren-ground caribou range: the largest cluster consisted of the continental barren-ground caribou subpopulations (BE, BAT, QAM and BEV/AH), the second cluster consisted of caribou from the Dolphin and Union subpopulation, and the third cluster was caribou from Southampton Island. This genetic structure is characterized by variable gene flow patterns.

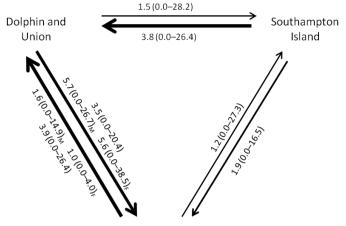
Our data provide insight into common uncertainties and apparent contradictions about caribou population structure. Recent analyses of telemetry data suggest that spatial affiliations of females across annual seasonal ranges and fidelity to calving grounds is a relatively robust basis for subpopulation designation (Nagy et al., 2011), while recognizing that fluctuations in abundance can change spatial affiliations (Hinkes et al., 2005; Gunn et al., 2012; Adamczewski et al., 2015). However, previous population genetic data suggest homogeneous population structure across the range (Zittlau, 2004). The findings from this study support all of these aspects and reveal subtle influences of gene flow.

Gene flow patterns

Based on gene flow patterns, caribou dispersal across the sea-ice occurs infrequently and at low levels (Figure 4; Figure 5). According to our estimates, this pattern of movement has likely been consistently low over time. However, we recognize that these data house a degree of uncertainty as they are based on a single sampling period, which may neglect to identify key elements of punctuated gene flow, if it had occurred.

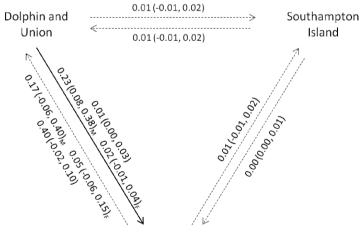
Among continental caribou, female spatial affiliations form the basis for recognizing caribou subpopulations, and this basis is well-supported by telemetry data (Nagy et al., 2011) and genetic studies of R. t. granti (Roffler et al., 2012). Our estimates of contemporary gene flow (which we take to be about the past 21-27years prior to sample collection, assuming an average caribou generation time of about 7-9 years), suggest that occasional female dispersal occurs across the continental tundra, with the highest levels of recent movements occurring in a westward direction (Figure 6A). All of the contemporary migrant females were first-generation migrants, suggesting those westward movements occur infrequently, as very few hybrid offspring of migrant caribou were detected within the sample. Long-distance eastward movements were not detected between females from any group of adjacent subpopulations. If movements occurred more regularly, we would expect to see higher proportions of second-generation migrants (i.e., hybrids). However, as indicated above, one single sampling period is less likely to capture punctuated movements than multiple sampling years. Similarly, one single sampling period may also not have captured punctuated eastward movements.

In contrast to female movements, male dispersal may be more regular and frequent across the mainland range, as revealed by a combination of first- and second-generation male migrants. Contemporary male dispersal was bidirectional across the mainland (Figure 6B). As with the females, these data are also based on a single sampling period, which may neglect to identify key elements of punctuated gene flow. While the sex-biased differences in gene flow are interesting, we view these results as preliminary and approach conclusions with caution, as these gene flow patterns occur within a system



Mainland subpopulations

Figure 4. Historical gene flow estimates (Nem) between the mainland and island subpopulations. 95% credibility intervals are indicated in parentheses. Arrow thickness is scaled according to values. Values reflect estimated number of migrants per generation among all migratory barren-ground caribou, unless indicated by the subscripts "M" (male-only data) or "F" (female-only data). Mainland subpopulations include BE, BAT, QAM and BEV/AH for estimates based on the entire dataset and the female-only data; for the male-only data, mainland subpopulations include BE and QAM. Estimates into and out of South-ampton Island include both males and females, as no sex information was available for SH.



Mainland subpopulations

Figure 5. Contemporary gene flow rates (m) between the mainland and island subpopulations. 95% confidence intervals are in parentheses. Dashed arrows indicate values that do not significantly differ from zero based on 95% confidence intervals. Mainland subpopulations include BE and QAM for males (indicated by the subscript 'M'), and BE, BAT, QAM and BEV/AH for females (indicated by the subscript 'F'). Estimates into and out of Southampton Island include both males and females, as no sex information was available for SH. Male migrants were a mixture of first- and second-generation migrants.

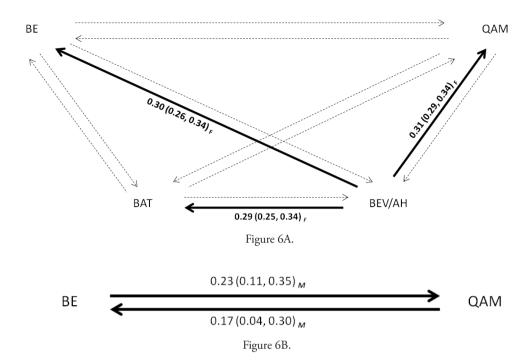


Figure 6. Contemporary gene flow rates between individual mainland subpopulations. Values indicate the proportion of migrants (m) from each subpopulation. 95% confidence intervals are in parentheses. Dashed arrows indicate values that did not significantly differ from zero based on 95% confidence intervals (all non-significant values were measured to be m = 0.01, with 95% confidence intervals that fell within -0.01, 0.04). A) Females-only. All female migrants were first-generation migrants. B) Males-only. Male migrants were a mixture of first- and second-generation migrants. Male gene flow into and out of BAT and BEV/AH was not examined because male samples were not available for those subpopulations.

that does not exhibit evidence of genetic structure (see Figure 3A). Also, because estimates of migrant ancestries are closely associated with allele frequencies, results based on the small male-only sample sets should be interpreted with care. Future studies with larger male-only and female-only datasets may reveal more insight on sex-biased gene flow across this region. These patterns of gene flow make it unlikely that genetic variation patterns of barren-ground caribou would correspond to management units. According to ear-tag and telemetry data, approximately <5% of cows may annually alter calving fidelity, without influencing overall subpopulation structure or management units (Parker, 1972; Adamczewski et al., 2009; Roffler et al., 2012). From a genetic perspective, immigration or emigration of only one migrant per subpopulation per generation is sufficient to homogenize gene pools (Mills & Allendorf, 1996). Even occasional or unidirectional dispersal would provide sufficient gene flow to homogenize gene pools across the mainland tundra range. These findings do not contradict the subpopulation structure for female caribou delineated through telemetry data, and confirm the genetic homogeneity of mainland barren-ground caribou.

An interesting finding was the moderate rates of historical dispersal between the mainland and Dolphin and Union subpopulations (Figure 4). These dispersals were likely caribou that crossed the sea-ice during the annual fall and spring migrations. Overlapping distribu-

tion of the smaller Dolphin and Union caribou with larger mainland caribou during winter has been reported by hunters from Inuit communities like Cambridge Bay (on Victoria Island), as the Dolphin and Union caribou are relatively distinct in appearance. This movement pattern appears to occur only occasionally, because historical rates have broad 95% confidence intervals that encompass zero, suggesting that during some years dispersal may not have occurred (Figure 4). During contemporary time periods, mostly first-generation migrants were identified, again suggesting that movements occur infrequently. These gene flow patterns reiterate the genetic structure of the data, which shows that Dolphin and Union caribou share genetic similarities with the mainland subpopulations, yet also maintain their genetic distinctness (Figure 2; Figure 3).

Variable gene flow reflects caribou responses to fluctuations and instabilities with respect to demography, environmental conditions, and behavioural modification from anthropogenic disturbance. Changes in dispersal rates do not occur independently from changes in abundance. Population abundance and distribution vary through regular fluctuations, with periods of high and low abundance (Morneau & Payette, 1998; Morneau & Payette, 2000; Zalatan et al., 2006; Bergerud et al., 2008), which likely influences dispersal and colonization of unoccupied ranges. Some of the annual variation in gene flow likely reflects caribou movement when population sizes were high and the likelihood of dispersal was greatest. Larger herds use larger ranges (Bergerud et al., 2008), increasing the likelihood of overlap between neighbouring herds. When subpopulation abundance is low, rates of first-generation immigration and emigration would be most affected. Our samples were collected when subpopulation sizes were large or at most just beginning to decline (see collection dates in Table 1) - some of the subpopulations have changed in size or distribution during the past decade since our collection occurred. In addition, severe and infrequent environmental phenomena and anthropogenic mechanisms may also cause dispersal. For example, in southwest Yukon, genetic data have shown a partial replacement of caribou populations following the fall-out from the White River volcanic eruption (Kuhn *et al.*, 2010).

Variation and population structure

The pattern of genetic variation observed across the mainland migratory barren-ground caribou range is best explained by high levels of individual genetic variation. Migratory barren-ground caribou show greater microsatellite variation than most other North American large mammal species (e.g., boreal caribou (R. t. caribou; McLoughlin et al., 2004), wapiti (Cervus canadensis; Røed & Midthjell, 1998; Polziehn et al., 2000), pronghorn (Antilocapra americana; Sawyer et al., 2005), moose (Alces alces; Røed & Midthjell, 1998; Broders et al., 1999), muskoxen (Ovibos moschatus; Holm et al., 1999), bison (Bison bison; Wilson & Strobeck, 1999), and white-tailed deer (Odocoileus virginianus; Anderson et al., 2002; DeYoung et al., 2013). The high heterozygosities and allelic richness values reflect the large effective population sizes and the lack of genetic drift and inbreeding within these subpopulations. The level of genetic diversity observed in the Canadian mainland barren-ground caribou is high even with respect to other ruminants that are relatively numerous and widely distributed. For example, African antelope species - topi (Damaliscus korrigum), eland (Taurotragus oryx), hartebeest (Alcelaphus buselaphus), Grant's gazelle (Nanger granti), and impala (Aepyceros melampus) – exhibit mean expected heterozygosities ranging from the topi at 60% to the eland at 76% (Eblate et al., 2011). On the other hand, blue wildebeest (Connochaetes taurinus) in Tanzania, which reach higher numbers and are also strongly migratory, show similar levels of expected heterozygosity as reported here for migratory tundra caribou (Røed *et al.*, 2011).

Occasional gene flow from the mainland to Dolphin and Union (Table 4; Figure 4) has reduced the genetic impact of the severe Dolphin and Union subpopulation decline from the early 1920s. Indeed, the peaks at K = 2 on the plots of ΔK and LnP(D) (Figure 2) indicate the occasional gene flow between mainland barren-ground caribou and the Dolphin and Union subpopulation. In comparison, genetic drift and isolation have limited the genetic recovery of the Southampton Island caribou from the low numbers of introduced caribou; Southampton Island caribou remain insular, and exhibit low genetic diversity as a result (Table 1). As a further consequence of genetic drift and isolation, the Southampton Island caribou have also become significantly genetically differentiated from other barren-ground type caribou (Figure 3). Examination by haplotype analyses would reveal further insight on their distinctness.

The lack of significance from genetic bottleneck tests, despite demographic histories that suggest otherwise, may be related to the population expansions of the Dolphin and Union and Southampton Island subpopulations. In general, caribou have high reproductive capacity and behavioural plasticity that could have enabled rapid expansions. If rapid expansions had occurred for the early Dolphin and Union and Southampton Island subpopulations, loss of diversity via genetic drift may be below the detectable levels by bottleneck tests. Some cervid populations have similarly shown a minimal loss of genetic diversity as a result of rapid expansion following a population bottleneck (Baker & Hoelzel, 2013; DeYoung et al., 2013). The sensitivity of bottleneck signature methods depends on rates of genetic drift and may be limited beyond about 4Ne generations (Cornuet & Luikart, 1996; Luikart & Cornuet, 1998; Luikart et al., 1998), which could also contribute to the lack of significant past genetic bottlenecks in these island subpopulations.

To put these diversity levels in context, among caribou expected heterozygosities of less than 80% are typically characteristic of insularity, a past bottleneck, and/or founder effect (Zittlau, 2004). Low heterozygosities are observed among many subpopulations of Peary caribou (R. t. pearyi) in the Canadian High Arctic, woodland caribou (R. t. tarandus) in Yukon Territory and British Columbia that experience limited gene flow due to geographic barriers, or past population bottlenecks due to habitat fragmentation (Zittlau et al., 2000; Serrouya et al., 2012; McFarlane et al., 2014). Alternatively, there are woodland and Grant's subpopulations that have not experienced these influences and have heterozygosities exceeding 80%, (Roffler et al., 2012; Weckworth et al., 2012; Colson et al., 2014). In light of this, subpopulations of tundra caribou with low diversity (e.g., < 70%) warrant close examination by wildlife managers. For subpopulations with low allelic richness values, the adaptive potential may become an area of concern if the subpopulation is isolated.

An important consideration pertaining to caribou subpopulation structure is the different lengths of time required for geographic or genetic differentiation to become apparent. Caribou exhibit behavioral plasticity (Gunn et al., 2013; Hinkes et al., 2015), which increases the likelihood that geographic and demographic distinctions between subpopulations develop quickly, whereas genetic evidence of such distinction by neutral genetic markers may take considerably longer. Theimer et al. (2012) suggest that the result of geographic separation may take a significant amount of time to become genetically evident and as of yet we lack any effective timeline for how long it takes in order to see these effects.

Our work complements past findings based on mitochondrial DNA studies. Numerous

studies have examined mitochondrial DNA to show that genetic variation patterns observed among North American caribou are best explained by genetic differentiation that occurred as a result of the last glaciation (Dueck 1998; Flagstad & Røed, 2003; Cronin et al., 2005; Eger et al., 2009; Weckworth et al., 2012; Yannic et al., 2014b). Mitochondrial DNA reflects longer time periods because mutation rates are slower (~10-6, compared to ~10-2-10-4 for microsatellites; Weber & Wong 1993; Schlötterer, 2000; Driscoll et al., 2002; Sun et al., 2012) and, therefore, mitochondrial DNA markers are often used for phylogenetic analyses, examining deep genetic differences on the order of 10s of 1000s of generations. Understandably, phylogenetic studies of mitochondrial DNA cannot examine recent gene flow and its influence on genetic subpopulation structure. Alternatively, genetic differences among microsatellite alleles reflect a fairly recent time-scale (<10 000 generations; Feldman et al., 1997; Paetkau et al., 1997), similar to the time frame we are examining in this study. This time scale allows us to examine gene flow and post-glacial relationships among subpopulations.

Our microsatellite analyses align with the hypothesis that caribou recolonization of the northern tundra involved large populations with admixture, because the migratory barren-ground caribou show very high levels of genetic variation and an absence of genetic signals for past population bottlenecks or trends toward isolation-by-distance. Neighbouring subpopulations are not necessarily more closely related than more geographically distant subpopulations. In contrast, if subpopulation structure had been maintained during glacial retreat, we would expect to see increased genetic differentiation among present-day subpopulations. It is assumed that there were few geographic barriers to gene flow during population expansion across their continental range, a scenario supported by the inability of our historic

gene flow measures to reach convergence when estimating rates among individual mainland subpopulations. We could expect that under similar demographic scenarios as contemporary times, similar levels of occasional sex-based gene flow would have occurred across the mainland during post-glacial retreat, as well.

Phylogenetic data based on mitochondrial DNA suggest that the subpopulations of Dolphin and Union and Bathurst diverged from each other approximately 1000 ybp (Eger et al., 2009). We can build on this knowledge by applying the assumption that ASD and Nei's genetic distance values are linear with sequence divergence, and can therefore be used as molecular clocks (Paetkau et al., 1997; Sun et al., 2009). The linearity of the microsatellite molecular clock persists for about 10 000 generations (Feldman et al., 1997; Paetkau et al., 1997), which is well-within the time frame of population expansion and divergence that we are examining in this study. Based on the evidence that Nei's genetic distance has been shown to be more applicable as a molecular clock (Paetkau et al., 1997), our data suggest that Dolphin and Union diverged from each of the mainland subpopulations around the same time, about 1000 ybp. The more eastern-located Southampton Island caribou, which originated from Coats Island, diverged from mainland subpopulations much earlier, perhaps over 3000 ybp. This corresponds with assumptions that the Coats Island caribou likely originated from subpopulations in northern Quebec, on the other side of Hudson's Bay. Both ASD and D_s values clearly show a more recent divergence among the mainland migratory barren-ground subpopulations than between mainland and island subpopulations.

Conservation implications

Our analyses provide insight into the patterns of gene flow, genetic diversity and genetic differentiation that may be common to large populations that historically displayed a continuous distribution. The conservation implications of this study are apparent. First, efforts should be made to maintain high levels of genetic diversity. Second, while satellite telemetry supports functionally separate subpopulations, their large Ne and occasional dispersal have maintained genetic connectivity among subpopulations.

The large effective population sizes and dispersal patterns of barren-ground caribou may have implications for their response to future disturbances, including climate change. Pinsky et al. (2010) suggest several criteria that confer higher resilience against anthropogenic and climate-related stressors: 1) high gene flow; 2) stable genetic diversity; 3) a wide geographic distribution; 4) behavioural plasticity; and 5) a secure refuge during years of range limitations. Barren-ground caribou meet all these criteria, and will likely prove to be a highly resilient subspecies in the face of future environmental changes. It is important to note, however, that genetic studies do not predict the effects of anthrogenic and climate-related disturbances on local depletions and the hardships they would cause to local subsistence economies and cultures. Additionally, resilience of a population can only be substantiated within intact seasonal ranges. Anthropogenic disturbance of a scale that could render long-term distributional and/ or behavioural shifts in seasonal range use is very real, and no amount of resilience within the species will mitigate the fundamental and large scale spatial shifts that could be realized as a result. Importantly, connectivity among subpopulations must be maintained to permit occasional dispersal. Indeed, our findings from this study are in accordance with those of Yannic et al. (2014a), who showed that caribou can demonstrate temporal variations in habitat selection. Similar connectivity was also likely present among bison and wapiti, prior to population declines in those species. Thus,

the results from this study can then be used as a benchmark to compare the effects of habitat fragmentation and bottlenecks on other large terrestrial mammalian species.

Acknowledgments

The collections of caribou specimens used for this study were supported by the Department of Environment, Government of Nunavut, and the Department of Environment and Natural Resources, Government of Northwest Territories. We appreciate the careful laboratory work done by Wildlife Genetics International, Inc. (Nelson, BC) to ensure that all genetic data met high standards. We are grateful to J. Nagy (Department of Environment and Natural Resources, Government of Northwest Territories) for early conceptual discussions that helped frame the questions addressed in this study. We are also grateful to D. Paetkau (Wildlife Genetics International, Inc.) for helpful reviews and comments on earlier versions of this manuscript. The map of islands and calving grounds in Figure 1 was provided by B. Fournier, Department of Environment and Natural Resources, Government of Northwest Territories.

References

- Adamczewski, J., Boulanger, J., Croft, B., Cluff, H. D., Elkin, B., Nishi, J., Kelly, A., D'Hont, A. & Nicolson, C. 2009. Decline in the Bathurst caribou herd 2006–2009: a technical evaluation of field data and modeling. — Environment and Natural Resources, Government of Northwest Territories, Yellowknife, NWT, Canada. 105pp. (http:// www.wrrb.ca/sites/default/files/public_registry/Technical%20Report%20of%20 Bathurst%20herd%2017%20Dec%2009. pdf).
- Adamczewski, J., Gunn, A., Poole, K. G., Hall, A., Nishi, J. & Boulanger, J. 2015. What happened to the Beverly caribou herd after 1994? — *Arctic*, 68(4): 407–421. http://dx.doi.org/10.14430/arctic4523
- Anderson, J. D., Honeycutt, R. L., Gonzales, R. A., Gee, K. L., Skow, L. C., Gallagher, R. L., Honeycutt, D. A. & DeYoung, R. W. 2002. Development of microsatellite DNA markers for the automated genetic characterization of white-tailed deer populations. —*Journal of Wildlife Management* 66: 67–74. http://dx.doi.org/10.2307/3802872
- Baker, K. H. & Hoelzel, A. R. 2013. Evolution of population genetic structure of the British roe deer by natural and anthropogenic processes (*Capreolus capreolus*). — *Ecology and Evolution* 3: 89–102. http://dx-.doi.org/10.1002/ece3.430
- Beerli, P. 2006. Comparison of Bayesian and maximum likelihood inference of population genetic parameters. — *Bioinformatics* 22: 341–345. http://dx.doi.org/10.1093/bioinformatics/bti803
- Beerli, P. & Felsenstein, J. 2001. Maximum likelihood estimation of a migration matrix and effective population sizes in *n* subpopulations by using a coalescent approach.
 Proceedings of the National Academy of Sciences of the USA 98: 4563–4568. http://dx.doi.org/10.1073/pnas.081068098

- Berger, J. 2004. The last mile: how to sustain long-distance migration in mammals. — *Conservation Biology* 18: 320–331. http://dx.doi.org/10.1111/ j.1523-1739.2004.00548.x
- Bergerud, A. T., Luttich, S. N. & Camps, L. 2008. The return of caribou to Ungava. McGill-Queen's University Press, Canada. 656pp.
- Bishop, M. D., Kappes, S. M., Keele, J. W., Stone, R. T., Sunden, S. L. F., Hawkins, G. A., Toldo, S. S., Fries, R., Grosz, M. D. & Yoo, J. 1994. A genetic linkage map for cattle. — *Genetics* 136: 619–639.
- Botstein, D., White, R.L., Skolnick, M. & Davis, R.W. 1980. Construction of a genetic linkage map in man using restriction fragment length polymorphisms. *American Journal of Human Genetics* 32: 314–331.
- Broders, H. G., Mahoney, S. P., Montevecchi, W. A. & Davidson, W. S. 1999. Population genetic structure and the effect of founder events on the genetic variability of moose, *Alces alces*, in Canada. — *Molecular Ecology* 8: 1309– 1315. http://dx.doi.org/10.1046/j.1365-294X.1999.00695.x
- **Campbell, M.** 2006. Monitoring condition, feeding habits and demographic parameters of island bound barren-ground caribou (*Rangifer tarandus groenlandicus*), Southampton Island, Nunavut. Final Status Report No. 3. — Department of Environment, Government of Nunavut. Iqaluit, NU. 18pp.
- Campbell, M., Boulanger, J., Lee, D. S., Dumond, M. & McPherson, J. 2012. Calving ground abundance estimates of the Beverly and Ahiak subpopulations of barren-ground caribou (*R. t. groenlandicus*), June 2011. — Department of Environment, Government of Nunavut. Iqa-

luit, NU. 111pp.

- Colson, K. E., Mager, K. H. & Hundertmark, K. J. 2014. Reindeer introgression and the population genetics of caribou in Southwestern Alaska. — *Journal of Heredity* 105:585-596. http://dx.doi.org/10.1093/ jhered/esu030
- **Cornuet, J. -M. & Luikart, G.** 1996. Description and power analysis of two tests for detecting recent population bottlenecks from allele frequency data. *Genetics* 144: 2001–2014.
- COSEWIC. 2011. Designatable Units for Caribou (*Rangifer tarandus*) in Canada. — Committee on the Status of Endangered Wildlife in Canada. Ottawa. 88pp.Cronin, M. A., MacNeil, M. D. & Patton, J. C. 2005. Variation in mitochondrial DNA and microsatellite DNA in caribou (Rangifer tarandus) in North America. — Journal of Mammalogy 86: 495–505.
- Cronin, M. A., MacNeil, M. D. & Patton, J. C. 2005. Variation in mitochondrial DNA and microsatellite DNA in caribou (*Rangifer tarandus*) in North America. — *Journal of Mammalogy* 86: 495–505. http://dx.doi.or g/10.1644/1545-1542(2005)86[495:VIM-DAM]2.0.CO;2
- DeYoung, R. W., Demarais, S., Honeycutt, R. L., Rooney, A. P., Gonzales, R. A. & Gee, K. L. 2003. Genetic consequences of white-tailed deer (*Odocoileus virginianus*) restoration in Mississippi. — *Molecular Ecology* 12: 3237–3252. http://dx.doi. org/10.1046/j.1365-294X.2003.01996.x
- Driscoll, C.A., Menotti-Raymond, M., Nelson, G., Goldstein, D. & O'Brien, S. J. 2002. Genomic microsatellites as evolutionary chronometers: a test in wild cats. — *Genome Research* 12: 414–423. http://dx.doi. org/10.1101/gr.185702
- **Dueck, G. S.** 1998. Genetic relationships and phylogeography of woodland and barrenground caribou. M.Sc. Thesis, Universi-

ty of Alberta, Edmonton, Canada.

- Dumond, M., Algona, B., Bolt, C., Bolt, M., Ivarluk, J., Klengenberg, S., Taktogon, P., Adjun, C., Atatahak, G., Niptanatiak, A., Campbell, M., Torretti, L., Himiak, J., Taptuna, P. & Fredlund, D. 2007.
 Western Kitikmeot Caribou Workshop Report. — Government of Nunavut. Iqaluit, NT. Final Wildlife Report 19. 47pp.
- Dumond, M. & Lee, D. S. 2013. Dolphin and Union caribou herd status and trend. — *Arctic* 66: 329–337. http://dx.doi.org/10.14430/ arctic4311
- Dumond, M., Sather, S. & Harmer, R. 2013. Observation of Arctic island barren-ground caribou (*Rangifer tarandus groenlandicus*) migratory movement delay due to human induced sea-ice breaking. — *Rangifer*, *Special Issue* 33: 115–122. http://dx.doi. org/10.7557/2.33.2.2533
- Eblate, M. E, Kusiluka, L. J., CHENYAM-BUGA, S. D., MSOFFE, P. L. & RØED,
 K. H. 2011. Polymorphic microsatellite markers for genetic studies of african antelope species. — *African journal of biotechnol*ogy. 10: 11817–11820.
- Eger, J. L., Birt, T. P., Gunn, A. & Baker,
 A. J. 2009. Genetic diversity and history of Peary caribou (Rangifer tarandus) in North America. — *In*: McFarlane, K., Gunn, A.
 & Strobeck, C. (Eds.). *Proceedings From the Caribou Genetics and Relationships Workshop*. Edmonton, Canada, pp. 73–101.
- Evanno, G., Regnaut, S. & Goudet, J. 2005. Detecting the number of clusters of individuals using the software STRUCTURE: a simulation study. — *Molecular Ecology* 14: 2611–2620. http://dx.doi.org/10.1111/ j.1365-294X.2005.02553.x
- Feldman, M. W., Bergman, A., Pollock, D. D. & Goldstein, D. B. 1997. Microsatellite genetic distances with range constraints: analytic description and problems of estimation. — *Genetics* 145: 207–216.

- Flagstad, Ø. & Røed, K. H. 2003. Refugial origins of reindeer (*Rangifer tarandus L.*) inferred from mitochondrial DNA sequences. — *Evolution* 57: 658-670. http://dx.doi. org/10.1111/j.0014-3820.2003.tb01557.x
- Goldstein, D. B., Linares, A. R., Cavalli-Sforza, L. L. & Feldman, M. W. 1995. An evaluation of genetic distances for use with microsatellite loci. — *Genetics* 139: 463–471.
- **Goudet, J.** 2002. FSTAT (version 2.9.3.2): a computer package for PCs which estimates and tests gene diversities and differentiation statistics from codominant genetic markers. Updated from J Goudet, 1995. FSTAT (version 1.2): a computer program to calculate F-statistics. *Journal of Heredity* 86: 485–486.
- Gunn, A. 2003. Voles, lemmings, and caribou population cycles revisited? *Rangifer, Special Issue* 14: 105–111. http://dx.doi.org/10.7557/2.23.5.1689
- Gunn, A., Poole, K. G., Wierzchowski, J., Nishi, J. S., Adamczewski, J., Russell D.
 & D'Hont, A. 2013. Have geographical influences and changing abundance led to sub-population structure in the Ahiak caribou herd, Nunavut, Canada? — *Rangifer, Special Issue* 21: 35–58. http://dx.doi. org/10.7557/2.33.2.2544
- Gunn, A., Poole, K. G. & Nishi, J. S. 2012. A conceptual model for migratory tundra caribou to explain and predict why shifts in spatial fidelity of breeding cows to their calving grounds are infrequent. — *Rangifer*, *Special Issue* 20: 259–267. http://dx.doi. org/10.7557/2.32.2.2274
- Heard, D. & Ouellet, J. –P. 1994. Dynamics of an introduced caribou herd. — *Arctic* 47: 88–95. http://dx.doi.org/10.14430/arctic1276
- Heard, D. C. & Stenhouse, G.B. 1992. Herd identity and calving ground fidelity of caribou in the Keewatin District of the

Northwest Territories. — Department of Renewable Resources, Government of the Northwest Territories. Yellowknife, NWT. File Report 101. 34pp.

- Heller, R. & Siegismund, H. R. 2009. Relationship between three measures of genetic differentiation GST, DEST and G'ST: how wrong have we been? *Molecular Ecology* 18: 2080–2083. http://dx.doi.org/10.1111/j.1365-294X.2009.04185.x
- Hinkes, M.T., Collins, G.H., Van Daele, L.J., Kovach, S.D., Aderman, A.R., Woolington, J.D. & Seavoy, R.J. 2005. Influence of population growth on caribou herd identity, calving ground fidelity, and behavior. — *Journal of Wildlife Management* 69(3): 1147–1162. http://dx.doi.org/10.2193/0022 -541X(2005)069[1147:IOPGOC]2.0.CO;2
- Holm, L. E., Forchhammer, M. C. & Boomsma, J. J. 1999. Low genetic variation in muskoxen (*Ovibos moschatus*) from western Greenland using microsatellites. — *Molecular Ecology 8:* 675–679. http://dx.doi. org/10.1046/j.1365-294x.1999.00615.x
- Hurst, A. 2004. Barren ground caribou co-management in the eastern Canadian Arctic: lessons for bushmeat management.
 ODI Wildlife Policy Briefing No. 5. 4pp. (http://www.odi.org/sites/odi.org.uk/files/odi-assets/publications-opinion-files/3302.pdf)
- Jones, K. C., Levine, K. F. & Banks, J. D. 2000. DNA-based genetic markers in black-tailed and mule deer for forensic applications. *California Fish and Game* 85: 115–126.
- Jost, L. 2008. GST and its relatives do not measure differentiation. — *Molecular Ecolo*gy 17: 4015–4026. http://dx.doi.org/10.1111/ j.1365-294X.2008.03887.x
- Kuhn, T. S., McFarlane, K. A., Groves, P., Mooers, A. Ø. & Shapiro, B. 2010. Modern and ancient DNA reveal recent partial replacement of caribou in the southwest

Yukon. — *Molecular Ecology* 19: 1312– 1323. http://dx.doi.org/10.1111/j.1365-294X.2010.04565.x

- Luikart, G. & Cornuet, J. -M. 1998. Empirical evaluation of a test for identifying recently bottlenecked populations from allele frequency data. *Conservation Biology* 12(1): 228–237. http://dx.doi.org/10.1046/j.1523-1739.1998.96388.x
- Luikart, G., Allendorf, F. W., Cornuet, J. -M. & Sherwin, W. B. 1998. Distortion of allele frequency distributions provides a test for recent population bottlenecks. — *Journal* of Heredity 89(3): 238–247. http://dx.doi. org/10.1093/jhered/89.3.238
- Manning, T. H. 1960. The relationship of the Peary and barren-ground caribou. — Arctic Institute of North America Technical Paper No. 4. 52pp.
- McFarlane, K., Miller, F. L., Barry, S. J. & Wilson, G. A. 2014. An enigmatic group of arctic island caribou and the potential implications for conservation of biodiversity. — *Rangifer* 34: 73–94. http://dx.doi. org/10.7557/2.34.1.2953
- McLoughlin, P. D., Paetkau, D., Duda, M. & Boutin, S. 2004. Genetic diversity and relatedness of boreal caribou populations in Western Canada. *Biological Conservation* 118: 593–598. http://dx.doi.org/10.1016/j. biocon.2003.10.008
- Meirmans, P. G. & Hedrick, P. W. 2011. Assessing population structure: FST and related measures. *Molecular Ecology Resources* 11: 5–18. http://dx.doi.org/10.1111/j.1755-0998.2010.02927.x
- Mills, S. L. & Allendorf, F. W. 1996. The one-migrant-per-generation rule in conservation biology and management. — *Conser*vation Biology 10: 1509–1518. http://dx.doi. org/10.1046/j.1523-1739.1996.10061509.x
- Moore, S. S., Barendse, W., Berger, K. T., Armitage, S. M. & Hetzel, D. J. 1992. Bovine and ovine DNA microsatellites from

the EMBL and GENBANK databases. — *Animal Genetics* 23: 463–467. http://dx.doi. org/10.1111/j.1365-2052.1992.tb02168.x

- Morneau, C. & Payette, S., 1998: A dendroecological method to evaluate past caribou (*Rangifer tarandus L.*) activity. — *Ecoscience* 5: 64–76.
- Morneau, C. & Payette, S., 2000: Long-term fluctuations of a caribou population revealed by tree-ring data. — *Canadian Journal of Zoology* 78: 1784–1790. http://dx.doi. org/10.1139/z00-122
- Nagy, J. A., Johnson, D. L., Larter, N. C., Campbell, M. W., Derocher, A. E., Kelly, A., Dumond, M., Allaire, D. & Croft, B. 2011. Subpopulation structure of caribou (*Rangifer tarandus L.*) in Arctic and sub-Arctic Canada. — *Ecological Applications* 6: 2334–2348. http://dx.doi.org/10.1890/10-1410.1
- Nei, M. 1972. Genetic distance between populations. — American Naturalist 106: 283– 292. http://dx.doi.org/10.1086/282771
- Nei, M. & Roychoudhury, A. K. 1974. Sampling variances of heterozygosity and genetic distance. *Genetics* 76: 379–390.
- Nishi, J. S. & Gunn, A. 2004. An estimate of the herd size for the migratory Dolphin and Union Caribou Herd during the rut (17-22 October 1997). File Report No. 131.
 Department of Resources, Wildlife and Economic Development, Government of Northwest Territories. Yellowknife, NT. 51pp.
- Ouellet, J. -P., Heard, D. & Mulders, R. 1996. Population ecology of caribou populations without predators: Southampton and Coats Island herds. — *Rangifer, Special Issue* 9: 17–26.
- Paetkau, D. 2003. An empirical exploration of data quality in DNA-based population inventories. *Molecular Ecology* 12: 1375–1387. http://dx.doi.org/10.1046/j.1365-294X.2003.01820.x

- Paetkau, D., Waits, L. P., Clarkson, P. L., Craighead, L. & Strobeck, C. 1997. An empirical evaluation of genetic distance statistics using microsatellite data from bear (*Ursidae*) populations. — *Genetics* 147: 1943–1957.
- Parker, G. R. 1972. Distribution of barren-ground caribou harvest in northcentral Canada from ear-tag returns. — Canadian Wildlife Service Occasional Paper no. 15. Ottawa, Ontario. 20pp.
- Parker, G. 1975. An investigation of caribou range on Southampton Island, N.W.T. (Northwest Territories). — Canadian Wildlife Service Report Series No. 33. Canadian Wildlife Service. Ottawa, ON. 83pp.
- Piry, S., Luikart, G. & Cornuet, J. -M. 1999. Bottleneck: a computer program for detecting recent reductions in the effective population size using allele frequency data. *Journal of Heredity* 90: 502–503. http://dx.doi.org/10.1093/jhered/90.4.502
- Polziehn, R. O., Hamr, J., Mallory, F. F. & Strobeck, C. 2000. Microsatellite analysis of North American wapiti (*Cervus elaphus*) populations. — *Molecular Ecology 9:* 1561– 1576. http://dx.doi.org/10.1046/j.1365-294x.2000.01033.x
- Poole, K. G., Gunn, A., Patterson, B. R. & Dumond, D. 2010. Sea ice and migration of the Dolphin and Union caribou herd in the Canadian Arctic: an uncertain future. — Arctic 62: 414–428. http://dx.doi. org/10.14430/arctic3331
- Post, E., Bhatt, U. S., Bitz, C. M., Brodie, J.
 F., Fulton, T. L., Hebblewhite, M., Kerby,
 J., Kutz, S. J., Stirling, I. & Walker, D.
 A. 2013. Ecological consequences of sea-ice decline. Science 341: 519–524. http://dx.
 doi.org/10.1126/science.1235225
- Pritchard, J. K., Stephens, M. & Donnelly, P. 2000. Inference of population structure using multilocus genotype data. — *Genetics* 155: 945–959.

Quellet, J. -P., Heard, D. & Mulders, R. 1996. Population ecology of caribou populations without predators: Southampton and Coats Island herds. — *Rangifer, Special Issue* 9: 17–26. http://dx.doi. org/10.7557/2.16.4.1216

- Rambaut, A., Suchard, M. A., Xie, D. & Drummond, A. J. 2014. Tracer v1.6. http://beast.bio.ed.ac.uk/Tracer.
- Raymond, M. & Rousset, F. 1995. GE-NEPOP (version 1.2): population genetics software for exact tests and ecumenicism. — Journal of Heredity 86: 248–249.
- **Rice, W. R.** 1998. Analyzing tables of statistical tests. — *Evolution* 43: 223–225. http:// dx.doi.org/10.2307/2409177
- Røed, K. H. & Midthjell, L. 1998. Microsatellites in reindeer, *Rangifer tarandus*, and their use in other cervids. — *Molecular Ecology* 7: 1773–1776. http://dx.doi. org/10.1046/j.1365-294x.1998.00514.x
- Røed, K. H., Ernest, E. M., Midthjell, L. & Msoffe, P. L. M. 2011. Identification and characterization of 17 microsatellite loci in the blue wildebeest, *Connochaetes taurinus*. *Conservation Genetics Resource* 3: 181–183. http://dx.doi.org/10.1007/s12686-010-9319-x
- Roffler, G. H., Adams, L. G., Talbot, S. L., Sage, G. K. & Dale, B. W. 2012. Range overlap and individual movements during breeding season influence genetic relationships of caribou herds in south-central Alaska. — *Journal of Mammalogy* 93: 1318–1330. http://dx.doi.org/10.1644/11-MAMM-A-275.1
- Rousset, F. 2008. Genepop'007: a complete re-implementation of the genepop software for Windows and Linux. — *Molecular ecology resources 8:* 103–106. http://dx.doi. org/10.1111/j.1471-8286.2007.01931.x
- Russell, D. E., Martell, A. M. & Nixon, W. A. C. 1993. Range ecology of the Porcupine caribou herd in Canada. — *Rangifer, Special*

Issue 8: 167 pp.

- Sawyer, H., Lindzey, F. & McWhirter, D. 2005. Mule deer and pronghorn migration in western Wyoming. — Wildlife Society Bulletin 33: 1266–127. http://dx.doi. org/10.2193/0091-7648(2005)33[1266:M-DAPMI]2.0.CO;2
- Schlötterer, C. 2000. Evolutionary dynamics of microsatellite DNA. — *Chromosoma 109:* 365–371. http://dx.doi.org/10.1007/ s004120000089
- Serrouya, R., Paetkau, D, McLellan, B. N., Boutin, S., Campbell, M. & Jenkins, D.
 A. 2012 Population size and major valleys explain microsatellite variation better than taxonomic units for caribou in western Canada. — *Molecular Ecology* 21: 2588– 2601. http://dx.doi.org/10.1111/j.1365-294X.2012.05570.x
- Steffen, P., Eggen, A., Dietz, A. B., Womack, J. E., Stranzinger, G. & Fries, R. 1993. Isolation and mapping of polymorphic microsatellites in cattle. — Animal Genetics 24: 121–124. http://dx.doi. org/10.1111/j.1365-2052.1993.tb00252.x
- Sun, J. X., Helgason, A., Masson, G., Ebenesersdóttir, S. S., Li, H., Mallick, S., Gnerre, S., Patterson, N., Kong, A., Reich, D. & Stefansson, K. 2012. A direct characterization of human mutation based on microsatellites. *Nature genetics* 44: 1161–1165. http://dx.doi.org/10.1038/ng.2398
- Sun, J. X., Mullikin, J. C., Patterson, N. & Reich, D. E. 2009. Microsatellites are molecular clocks that support accurate inferences about history. — *Molecular Biology* and Evolution 26: 1017–1027. http://dx.doi. org/10.1093/molbev/msp025
- Theimer, T., Sprague, S., Eddy, E. & Benford, R. 2012. Genetic variation of pronghorn across US route 89 and state route 64.
 Arizona Department of Transportation. Final Report 659: 32.
- van Oosterhout, C., Hutchinson, W. F.,

Wills, D. P. M. & Shipley, P. 2004. Micro-checker: software for identifying and correcting genotyping errors in microsatellite data. — *Molecular Ecology Notes* 4: 535–538. http://dx.doi.org/10.1111/j.1471-8286.2004.00684.x

- Weber, J. L. & Wong, C. 1993. Mutation of human short tandem repeats. — Human Molecular Genetics 2: 1123–1128. http://dx-.doi.org/10.1093/hmg/2.8.1123
- Weckworth, B. V., Musiani, M., McDevitt, A. D., Hebblewhite, M. & Mariani, S. 2012. Reconstruction of caribou evolutionary history in Western North America and its implications for conservation. — *Molecular Ecology* 21: 3610–3624. http://dx.doi. org/10.1111/j.1365-294X.2012.05621.x
- Weir, B. S. & Cockerham, C. C. 1984. Estimating F-statistics for the analysis of population structure. — *Evolution* 38:1358–1370. http://dx.doi.org/10.2307/2408641
- Wilson, G. A. & Rannala, B. 2003. Bayesian inference of recent migration rates using multilocus genotypes. — *Genetics* 163: 1177–1191.
- Wilson, G. A. & Strobeck, C. 1999. Genetic variation within and relatedness among wood and plains bison populations. — *Genome 42:* 483–496. http://dx.doi. org/10.1139/g98-147
- Wilson, G. A., Strobeck, C., Wu, L. & Coffin, J. W. 1997. Characterization of microsatellite loci in caribou, *Rangifer tarandus*, and their use in other artiodactyls. — *Molecular Ecology* 6: 697–699. http://dx.doi. org/10.1046/j.1365-294X.1997.00237.x
- Wright, S. 1965. The interpretation of population structure by F-statistics with special regard to systems of mating. — *Evolution* 19: 395–420. http://dx.doi. org/10.2307/2406450
- Yannic, G., Pellissier, L., Le Corre, M., Dussault, C., Bernatchez, L. & Côté, S.
 D. 2014a. Temporally dynamic habitat suit-

ability predicts genetic relatedness among caribou. — *Proceedings of the Royal Society, B* 281: 20140502. http://dx.doi.org/10.1098/ rspb.2014.0502

- Yannic, G., Pellissier, L., Ortego, J., Lecomte, N., Courturier, S., Cuyler, C., Dussault, C. Hundertmark, K. J., Irvine, R. J., Jenkins, D. A., Kolpashikov, L., Mager, K., Musiani, M., Parker, K. L., Røed, K. H., Sipko, T., Þórisson, S., Weckworth, B. V., Guisan, A., Bernatchez, L. & Côté, S. D. 2014b. Genetic diversity in caribou linked to past and future climate change. Nature Climate Change 4: 132–137. http://dx.doi.org/10.1038/nclimate2074
- Zalatan, R., Gunn, A, & Hare, G. H. R. 2006. Long-term abundance patterns of barren-ground caribou using trampling scars on roots of Picea mariana in the Northwest Territories, Canada. — Arctic, Antarctic and Alpine Research 38: 624–630. http://dx.doi. org/10.1657/1523-0430(2006)38[624:L-APOBC]2.0.CO;2
- Zittlau, K. 2004. Population genetic analyses of North American caribou (*Rangifer tarandus*). — PhD Dissertation, University of Alberta, Edmonton, Canada.
- Zittlau, K., Coffin, J., Farnell, R., Kuzyk, G. & Strobeck, C. 2000. Genetic relationships of three Yukon caribou herds determined by DNA typing. — *Rangifer*, *Special Issue* 12: 59–62. http://dx.doi. org/10.7557/2.20.5.1625
- Manuscript recieved 25 August 2015 revision accepted 17 April 2016 manuscript published 26 May 2016